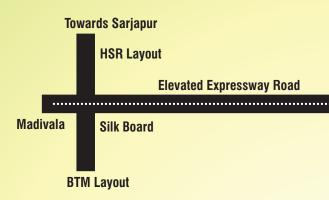


Location Map (NTS)





Developers M/s. S. S. Infra

Highlights

- Very Close to International Schools & Hospitals
- 10 Mins drive from Electronic City
- 25 Mins drive from Koramangala
- Very Close to upcoming Metro Railway Station
- Our Layout is Located in the heart of KHB Surya City

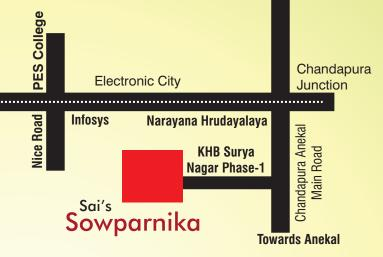




info@anandestates.com / www.anandestates.com MIG/C673, 13th 'B' Cross, 22nd Main, KHB Surya Nagar Phase1, Chandapura, Bangalore-99

This Brochure is only a conceptual presentation of the project and not a legal offering. Map not to scale







Promoters

Architects & Engineers S'n'S Associates




ANAND ESTATES


Promoters

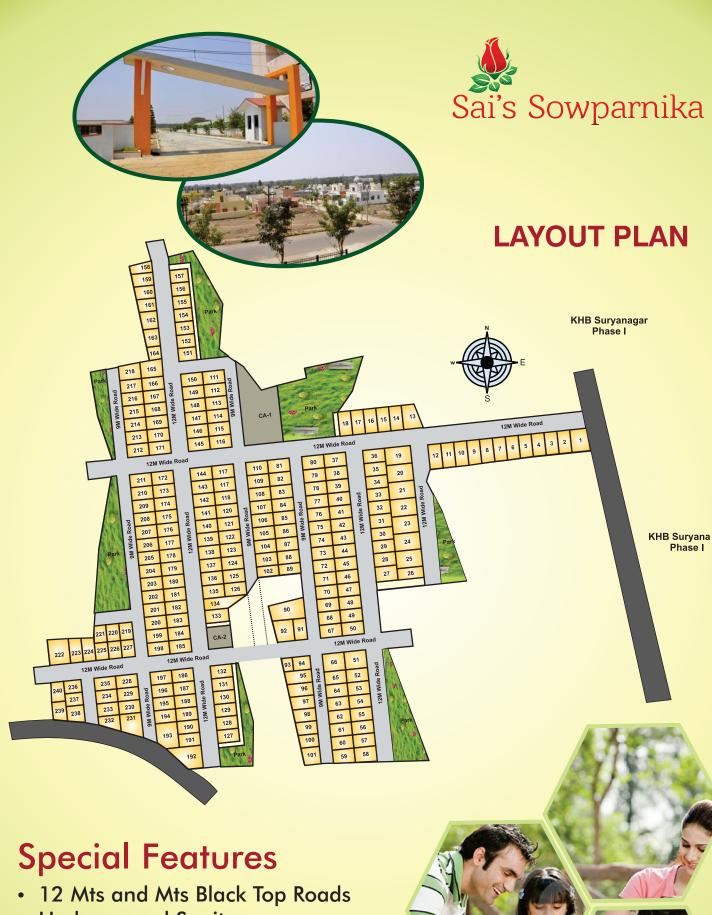


Sai's Sowparnika









Specifications

STRUCTURE

- RCC framed structure
- Bricks of good quality with cement mortar, outer walls of building boundary with 9" thick bricks and other walls of 4: thick.
- Two coats of plastering with Sponge finish to internal and external walls.

FLOORING

- Vitrified tiles flooring of 2'x2' size of Premium quality in all rooms and Ceramic tiles flooring toilets.

ELECTRICAL

- Concealed copper wiring of ISI mark with adequate points in alla rooms &TV, Telephone points in drawing room and bed room.

PLUMBING

- ISI mark CPVC pipes and fitting for internal lines with adequate CP taps, Mixers, Showers etc. of (JAQUAR makes or equivalent), Superior quality PVC pipes & fittings for external Sewerage lines.

DOORS & WINDOWS

MANI DOOR: in polished teak frame and teak shutter with brass fittings,

OTHER DOORS: medium teak frames with flush shutters. **WINDOWS:** Three track UPVC frame with glazed and mosquito net sliding shutters and safety grills.

KITCHEN

- Cooking platform with granite top provided with stainless Steel Sink.



- Underground Sanitary
- Sewerage Treatment Plant(STP)
- Well Designed 1 Lakh Lts OHT
- Beautifully Designed Spacious Parks.
- U.G Cable Electrification
- Cement Concrete Drains
- Elegant Entrance Arch



TOILETS

- Glazed / ceremic tiles dado upto 7' height
- EWC& Wash Basin of Hindware.
- Hot & Cold Water Mixer Unit in alla the toilets.
- Health Faucet in alla toilets.
- Provision for geyser point in all toilets.

PAINTING

- Internal: Luppum or equivalent smooth finish with Plastic emulsion pains of Asian paints or equivalent, Enamel paint for doors and windows.
- External: Exterior paint of Asian paints or equivalent for external walls.

WATER

- 24 hrs water supply from BOR WELL with overhead tank and sump.

Note: Club House Membership, Power Supply Connection, Municipal Water Supply Charges, Vat, Service tax, Registration and other Government Taxes applicable will be charged extra.



